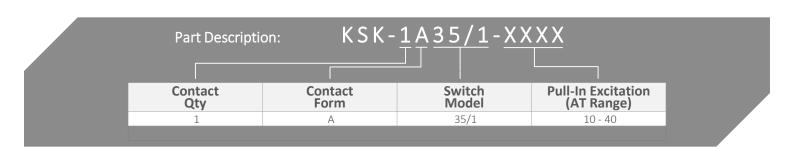


Series Datasheet standexelectronics.com

KSK-1A35/1 Series Reed Switches

- > Features: World's Smallest High Voltage Switch
- > Applications: Control Boxes, Line Voltage, Relays & Others
- > Markets: Automotive, Appliance, HVAC & Others





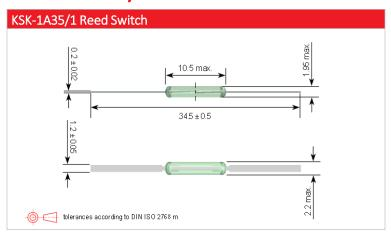
Customer Options	Switch Model	
Contact Data	35/1	Unit
Rated Power (max.) Any DC combination of V&A not to exceed their individual max.'s	10	W
Switching Voltage (max.) DC or peak AC	1000	V
Switching Current (max.) DC or peak AC	0.7	А
Carry Current (max.) DC or peak AC	1.25	А
Contact Resistance (max.) @ 0.5V & 50mA	150	mOhm
Breakdown Voltage (min.) According to EN60255-5	1.5	kVDC
Operating Time (max.) Incl. Bounce; Measured with w/ Nominal Voltage	0.5	ms
Release Time (max.) Measured with no Coil Excitation	0.2	ms
Test Coil	KMS02	
Insulation Resistance (typ.) Rh<45%, 100V Test Voltage	1010	Ohm
Capacitance (typ.) @ 10kHz across open Switch	0.3	pF

Version 03 Page 1 05 Mar 2019 H. Singh



Series Datasheet standexelectronics.com

KSK-1A35/1 Series Reed Switches



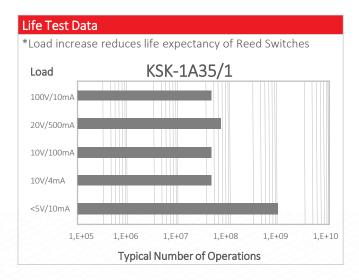
Glossary Contact Form			
Form A	NO = Normally Open Contacts SPST = Single Pole Single Throw		
Form B	NC = Normally Closed Contacts SPST = Single Pole Single Throw		
Form C	Changeover SPDT = Single Pole Double Throw		
Form E	Bistable Contact Latching Type remains unchanged until a magnetic field of opposite polarity is present		

Handling & Assembly Instructions

- Use proper lead clamping or heat sinking techniques to prevent mechanical and/or heat stress during, soldering, and welding
- Mechanical shock as the result of dropping the reed sensor typically from a distance of greater than 12" may change it's magnetic sensitivity and/or destroy the sensor
- Any form of modification to the switch leads will alter it's magnetic sensitivity

Dimensions (mm)	
Overall Length Max.	34.5
Glass Length Max.	10.5
Glass Dia. Max.	2.2
Lead Dia. Max.	1.2/0.2

Environmental Data	Unit	
Shock Resistance (max.) 1/2 sine wave duration 11ms	50	g
Vibration Resistance (max.)	20	g
Operating Temperature	-40 to 130	°C
Storage Temperature	-55 to 130	°C
Soldering Temperature (max.) 5 sec. max.	260	°C



Please note: All technical specifications on this series datasheet refer to the standard product range. Modifications in the sense of technical progress are reserved. For general information only. For more specific information, please consult the product datasheet, available upon request.

This series datasheet could contain technical inaccuracies or typographical errors. Changes are periodically made to the information herein. These change will be incorporated in future revisions.

For deviating values, most current specifications and products please contact your nearest sales office.









Version 03 Page 2 05 Mar 2019 H. Singh